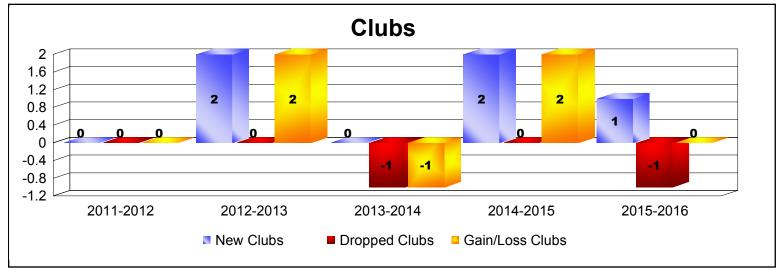
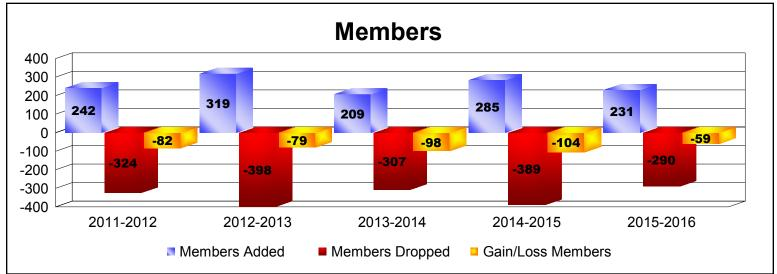
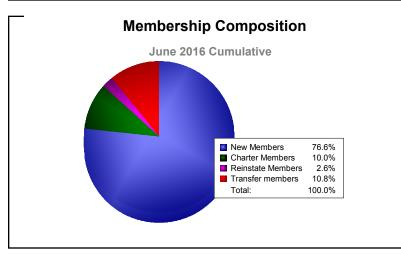
District 108 LA

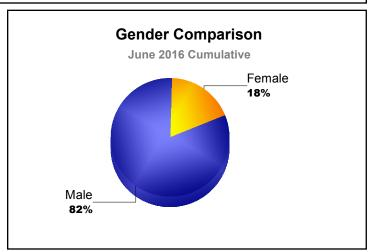
As of June 2016 Cumulative

Year	New Clubs	Dropped Clubs	Gain/ Loss Clubs	New Members	Charter Members	Reinstate Members	Transfer Members	Total Member Added	Total Members Dropped	Gain/ Loss Members
2011-2012	0	0	0	214	0	7	21	242	-324	-82
2012-2013	2	0	2	212	73	12	22	319	-398	-79
2013-2014	0	-1	-1	190	0	9	10	209	-307	-98
2014-2015	2	0	2	196	43	12	34	285	-389	-104
2015-2016	1	-1	0	177	23	6	25	231	-290	-59
Average	1	0	1	198	28	9	22	257	-342	-84









MBR0065 Page 1 of 1 9/15/2016 10:42:38AM